

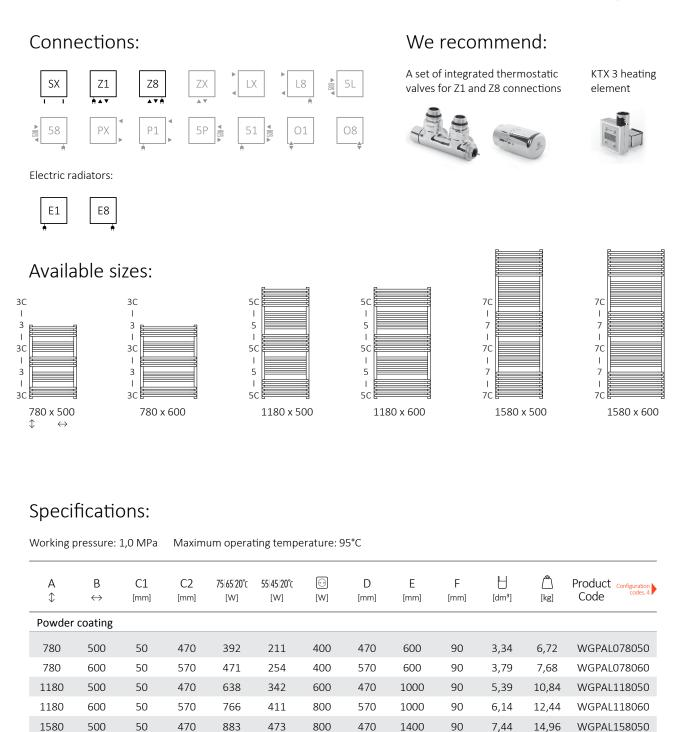
Pola 1180 x 500 *colour: RAL 1033*

Angled lockshield valve, chrome Angled regulating valve, chrome





design: Terma



www.termaheat.pl

Plated finishes

8,49

3,34

3,79

5,39

6,14

7,44

8,49

17,20

6,72

7,68

10,84

12,44

14,96

17,20

WGPAL158060

WGPAL078050

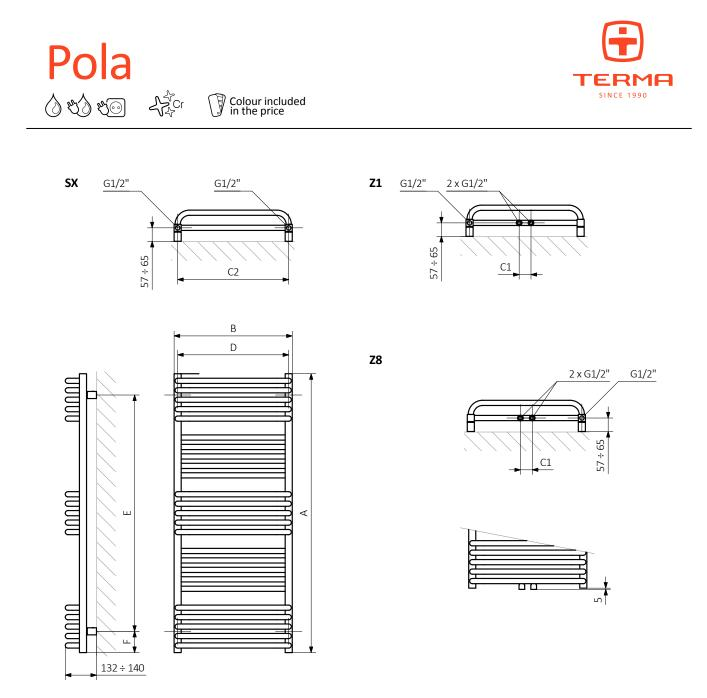
WGPAL078060

WGPAL118050

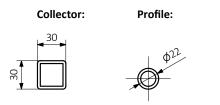
WGPAL118060

WGPAL158050

WGPAL158060



A - Height B - Width C1-C5 - Distance between pipe centres D - Horizontal distance between mounting bracket centres E - Vertical distance between mounting brackets F - Distance between a mounting bracket and the bottom of the radiator







Product codes can be found in product data sheet tables. The codes provide some basic information about the product while a partially filled configuration code contains complementary information about the detailed specifications. When placing an order, product codes should include the fully completed configuration part. The configuration code part should be placed after the main product code. The main product code and configuration part will appear as shown in the example below:

The construction of a water and dual fuel radiator product and configuration code:

WGALE054030

K916SX

PRODUCT CODE (located in the table for the product) CONFIGURATION CODE (supplemented by hand)

Configuration



Package code Colour code Connection code K-carton box

Construction of electric heater configuration code

WLALE054030

K916E1DRYM

PRODUCT CODE (located in the table for the product) CONFIGURATION CODE (supplemented by hand)

Configuration



Package code Colour code Connection code Heating element code Type of heating element cable code *K-carton box*

Zinc powder primer

C – Code of zinc powder primer is an extra processes

WLALE054030 K916SX C — Extra processes or additions code

www.termaheat.pl





Legend



Available in chrome finish.



Radiator available in a "water" version.



Radiator suitable for dual fuel connection. Electric heating element can be installed.



Radiator available in electric only version. It comes prefilled with a 'heating medium' and equipped with a heating element. All tested and ready to use.



Connection types dedicated for this radiator. The icon shows the flow and return connections for the radiator as well as the thermostatic valve and heating element position if applicable.



Optional connections available for this radiator.



Suggested heating element power output for electric and dual fuel versions.



Weight.



Capacity.