# Mantis One



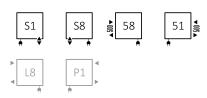
Colour included in the price

The radiator has a built-in ONE heating element.



design: Terma

### **Connections:**



Electric radiators:



4

I

4

T

7

### Available sizes:

### We recommend:

A set of integrated thermostatic valves with immersion tube for S1 and S8 connections

#### Integrated pipe-masking set

ZIP H hanger







4 | 4 | 4 T 4 4 I T 10 860 x 440 860 x 540 1260 x 440  $\updownarrow$  $\leftrightarrow$ 









## Specifications:

Working pressure: 0,8 MPa Maximum operating temperature: 82°C

A ≎	B ↔	C5 [mm]	75 65 20℃ [₩]	55 45 20°c [W]	(W)	D [mm]	E [mm]	F [mm]	[dm³]	(kg)	Product Configuration Code
860	440	500	351	185	400	400	710	75	2,94	9,05	WZMAE086044
860	540	500	423	223	400	500	710	75	3,32	10,71	WZMAE086054
1260	440	500	502	266	600	400	1110	75	4,35	13,42	WZMAE126044
1260	540	500	605	319	600	500	1110	75	4,91	15,79	WZMAE126054
1560	440	500	615	326	600	400	1410	75	5,38	16,51	WZMAE156044
1560	540	500	742	391	800	500	1410	75	6,08	19,42	WZMAE156054

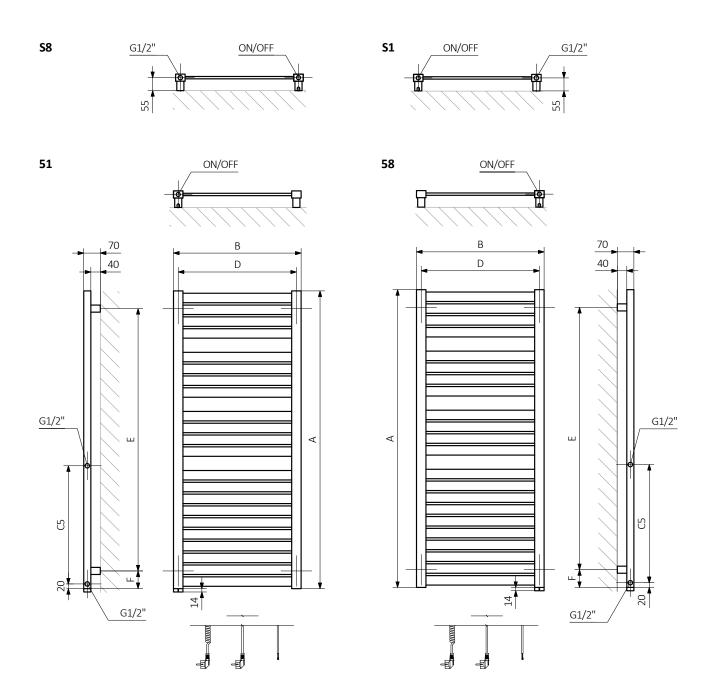
## Mantis One

The radiator has a built-in ONE heating element.

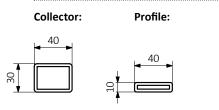




Colour included in the price



A - Height B - Width C1-C5 - Distance between pipe centres D - Horizontal distance between mounting bracket centres E - Vertical distance between mounting brackets F - Distance between a mounting bracket and the bottom of the radiator





in the price





Product codes can be found in product data sheet tables. The codes provide some basic information about the product while a partially filled configuration code contains complementary information about the detailed specifications. When placing an order, product codes should include the fully completed configuration part. The configuration code part should be placed after the main product code. The main product code and configuration part will appear as shown in the example below:

### The Construction of the product and configuration code for a radiator with the built-in heating element ONE

### WWBNN076050

K916F1W

PRODUCT CODE (located in the table for the product) CONFIGURATION CODE (supplemented by hand)

### Configuration

£) €)



Package code Colour code Connection code Type of heating element cable code K – carton box

## Zinc powder primer

C – Code of zinc powder primer is an extra processes

WLALE054030 K916SX C — Extra processes or additions code



The radiator has a built-in ONE heating element.



### Legend



Available in chrome finish.



Radiator available in a "water" version.



Radiator suitable for dual fuel connection. Electric heating element can be installed.



Radiator available in electric only version. It comes prefilled with a 'heating medium' and equipped with a heating element. All tested and ready to use.



Connection types dedicated for this radiator. The icon shows the flow and return connections for the radiator as well as the thermostatic valve and heating element position if applicable.



Optional connections available for this radiator.



Suggested heating element power output for electric and dual fuel versions.



Weight.



Capacity.